

# 2024 SEASON HANDBOOK



2024 Committee	5
Registration Fees	6
Friday night competition	6
North Star Calendar	7
Uniforms	11
Weekly Results/Records	11
Point score, Trophies & Records	11
Parent/Caregiver Information	12
Canteen	13
Training	13
Coaching Clinics	13
Safety Guidelines	14
Code of Conduct	16
Event specifications / Rules / Technique	17
2024 Track Events Program	28
2024 Field Events Program	30
Athlete Results	31
Events by age Group	35
Further Resources	36



## TOWNSVILLE NORTH STAR ATHLETICS CLUB

## Welcome

The Townsville North Star Athletics Club Committee would like to welcome all returning athletes, their families, especially all new families that have joined us for the first time this 2024 season.

### **About Townsville North Star Athletics Club (TNSAC)**

Established in 1962, TNSAC is Townsville's premier track and field club. Our association is coordinated by a number of generous volunteers, mainly parents who donate their time to ensure the club continues to benefit the wider Townsville community.

TNSAC provides an affordable, community based active outlet and caters for individuals of all capabilities and ages from five years onwards. Our club is affiliated with Athletics North Queensland, which affords our members the eligibility to nominate for any Athletics Australia (AA) sanctioned events nationwide.

TNSAC has accredited coaches associated with the club who specialize in mentoring a variety of age groups and track and field events. Our weekly club competitions are conducted at the Townsville Sports Reserve affectionately known as the 'Red Track', which boasts state of the art track and field facilities. Over the years our club has produced a large quantity of noteworthy athletes that have competed and medaled at state, national and international competitions.

Whether you're looking to make new friends, enjoy an active lifestyle or compete at the next Olympic Games, Townsville North Star Athletics Club will have an event to suit you or your child.

### **About Athletics North Queensland (ANQ)**

ANQ is the governing body of Athletics in North Queensland. ANQ has over 3000 registered members and consists of almost forty separate track and field and road running clubs. These clubs stretch all over North Queensland from Rockhampton in the south, Longreach and Mount Isa in the west, and Cairns in the north. The ANQ office is located at Townsville Sports House, North Ward.

Whilst we are very proud of our high-achieving athletes, it is just as important to encourage the participation of all our members, regardless of ability. We aim to promote fun and fitness through the development of skills and the fostering of good sportsmanship in a safe, positive, family friendly and inclusive environment.


The best way to keep up to date with everything happening in our club and the Athletics world is through our Facebook page and our club website.

Mid-week training sessions will continue, delivered by Athletics Australia accredited coaches. A number of our committee members are also qualified as event officials.

This handbook has been developed to provide information about our club and to answer many frequently asked questions. However, if at any stage during the season you require further information, please do not hesitate to approach one of our committee members (wearing white or blue and yellow TNSAC shirts on a Friday night) or send a message via our Facebook page, contact the club secretary — <a href="mailto:info@townsvillenorthstar.org.au">info@townsvillenorthstar.org.au</a> or phone **0428 867 827** and we will be more than happy to assist you.

Welcome again to the 'North Star family' - we wish you all the best of luck for a successful and enjoyable season.

#### Townsville North Star Athletics Club Committee.





The Townsville North Star Committee is made up of parents with a passion for athletics. They volunteer their time to ensure that our club runs smoothly.

Executive Members	General Committee
President – Jenni Jackson	
Testdent Jenni Jackson	Natalie Doran Greg
Vice President – Laurie Irwin	Doran Joseph Doran
Secretary – Nikki Otto	Scott Piccinelli
Treasurer – Sheridan Dean	Leah Payne
Registrar – Melissa Blum	
Meet Manager - Mel Thomas	







The Registration Fees for 2024 season are as follows:

5 – 9 years (DOB 2015-2011) \$250 10 years and above \$275

Family discounts are available for 3 or more athletes from the

same family Where do your registration fees go?

Association Fees
Insurance
Competition / Townsville Sports Reserve Hire Fees
Electricity for Flood Lights fees
AGM / Presentation Day and Trophies at the end of season
New Equipment
Clubhouse facilities



## **Friday Night Competition**

Our weekly competitions are held on Friday nights at the Townsville Sports Reserve Complex in North Ward, from April until September, first event starting at 6.00pm.

Athletes assemble with the other age groups on the front straight at the finish line at 5.40pm for warm up. Important announcements will then be made here, including upcoming championships and the recognition of records and other achievements.

5-11 years Athletes will then marshal at their respective areas beside the Grandstand for their first event at 6pm. Athletes 12 years and above will directly make their way to their first event that commences at 6pm.

We aim to have the younger groups finish between 7.30pm and 8pm. Older age groups aim to finish between 8.00pm and 9pm.

All age groups follow a 6-week alternating program of events. 5-9-year-olds participate in 2 Track and 2 Field events for TNSAC club meets. 10 years and above compete in 2 Track and 2 Field events also but have a combined age groups Middle/Long distance Track event at the end of the night.



## **TOWNSVILLE NORTH STAR ATHLETICS CLUB**

### **North Star Calendar**

JAN	SUMMER SERIES MEET 1	SUNSET MEET
20	Saturday 20th January 3pm – 8pm Townsville Sports Reserve	
FEB	SUMMER SERIES MEET 2	PERMIT MEET
4	Sunday 4th February 3pm – 8pm Townsville Sports Reserve	
FEB	SUMMER SERIES MEET 3	PERMIT MEET
17	Saturday 17th February 3pm – 8pm Townsville Sports Reserve	
MARCH	TOWNSVILLE NORTH STAR SIGN ON DAYS	CLUB- SIGN ON
2-3	Saturday 2nd (10am-12pm) – Sunday 3rd March (Online only) Townsville Sports Reserve	
MARCH	ATHLETE & PARENT EDUCATION PROGRAM	APEP MEET
8	Friday 8th March 6pm Townsville Sports Reserve	
MARCH	QUEENSLAND CHAMPIONSHIPS (U/14- OPEN)	QLD STATE CHAMPS
14-17	Thursday 14th – Sunday 17th March Main Stadium, QSAC, Nathan	
MARCH	TNSAC COMP 1	CLUB MEET
15	Friday 15th March 6pm Townsville Sports Reserve	
MARCH	LITTLE ATHLETICS McDONALD'S STATE CHAMPIONSHIPS	LAQ CARNIVAL
22-24	Friday 22nd – Sunday 24 <sup>th</sup> March Main Stadium, QSAC, Nathan	
MARCH	TNSAC COMP 2	SUNDAY ALL-COMERS
24	<b>Sunday</b> 24 <sup>th</sup> March 4pm Townsville Sports Reserve	CLUB MEET
24	Townsville Sports Reserve	

APRIL	OPEN U20 AUSTRALIAN ATHLETICS CHAMPIONSHIPS	AUSTRALIAN CHAMPS
11-14	Thursday 11th March – Sunday 14th April	
	Adelaide	
APRIL	JUNIOR U14-U18 AUSTRALIAN ATHLETICS CHAMPIONSHIPS	AUSTRALIAN CHAMPS
15-19	Monday 15th April – Friday 19th April	7 (00117) (11) (11) (11) (11) (11)
15-19	Adelaide	
APRIL	TNSAC COMP 3	CLUB MEET
	Friday 26th April 6pm	CLUB MEET
26	Townsville Sports Reserve	
MAY	NQ GAMES	CARNIVAL
MAY		
3-6	Friday 3 <sup>rd</sup> – Monday 6 <sup>th</sup> May Cairns	
	TNSAC COMP 4	CLUBATE
MAY		CLUB MEE
10	Friday 10th May 6pm Townsville Sports Reserve	
MAY	TNSAC COMP 5	CLUB MEE
17	Friday 17th May 6pm	CLUB MEE
• •	Townsville Sports Reserve	
MAY	TNSAC COMP 6	CLUB MEET
24	Friday 24th May 6pm	
	Townsville Sports Reserve	
MAY	MACKAY TRACK AND FIELD CARNIVAL	CARNIVAL
25-26	Saturday 25th – Sunday 26th May	
	Mackay Aquatic & Recreation Complex	
MAY	TNSAC COMP 7	CLUB MEE
31	Friday 31st May 6pm	
	Townsville Sports Reserve	
JUNE	LEVEL 2 COACHING COURSE	ANQ COACHING EVEN
1-2	Saturday 1st – Sunday 2nd June Townsville Sports Reserve	
JUNE	CAIRNS CORAL COAST TRACK & FIELD CARNIVAL	CARNIVA
1-2	Saturday 1st – Sunday 2nd June	
	Barlow Park, Cairns	
JUNE	OCEANIA ATHLETICS CHAMPIONSHIPS	WORLD CHAMPIONSHIP
4-8	Tuesday 4 <sup>th</sup> – Saturday 8 <sup>th</sup> June Suva, Fiji	
JUNE	TNS COMP 8	CLUB MEE
7	Friday 7th June 6pm	OLOD MILE
	Townsville Sports Reserve	

JUNE
14-16

JUNE
21

JUNE
22-23

### FESTIVAL OF ATHLETICS

Friday 14th – Sunday15th June Townsville Sports Reserve ANQ/CHAMPIONSHIP EVENT

TNS COMP 9

Friday 21st June 6pm Townsville Sports Reserve CLUB MEET

### LITTLE ATHLETICS NORTH QLD WINTER CARNIVAL

LAQ CARNIVAL

Saturday 22nd – Sunday 23rd June Townsville Sports Reserve

JULY

### TNS COMP 10

CLUB MEET

Friday 12th July 6pm Townsville Sports Reserve

JULY 21

### TNS COMP 11

SUNDAY CLUB MEET

**Sunday** 21st July 3pm Townsville Sports Reserve

JULY 26-11

### **OLYMPIC GAMES**

OI YMPICS

Friday 26th July-Sunday 11th August Paris, France

AUGUST

2

5-9

### **TNS COMP 12**

**CLUB MEET** 

Friday 2nd August 6pm Townsville Sports Reserve

AUGUST

### **PRIMARY INTERSCHOOLTRACK & FIELD MEET**

SCHOOL CARNIVAL

Monday 5<sup>th</sup> - Friday 9<sup>th</sup> August Townsville Sports Reserve

AUGUST

11

### **TNS COMP 13**

SUNDAY ALL- COMERS MEET

**Sunday** 11th August 3pm Townsville Sports Reserve

AUGUST 12-16

#### SECONDARY INTERSCHOOL TRACK & FIELD MEET

SCHOOL CARNIVAL

Monday12th -Friday 16th August Townsville Sports Reserve

AUGUST 23

### **TNS COMP 14**

ALL-COMERS CLUB MEET

Friday 23rd August 6pm Townsville Sports Reserve

AUGUST 27-31

### WORLD ATHLETICS CHAMPIONSHIPS

WORLD CHAMPS

Tuesday 27th – Sunday 31st August Lima, Peru

**AUGUST** 

### **NQ PRIMARY TRACK & FIELD MEET**

SCHOOL CARNIVAL

27

Tuesday 27th August Townsville Sports Reserve **AUGUST** 29

### **NQ SECONDARY TRACK & FIELD MEET**

SCHOOL CARNIVAL

Thursday 29th August Townsville Sports Reserve

**AUGUST** 30

**TNS COMP 15** 

CLUB MEET

Friday 30th August 6pm Townsville Sports Reserve

**SEPT** 6 TNS COMP 16

CLUB MEET

Friday 6th September 6pm Townsville Sports Reserve

SEPT 27-29 **NORTH QUEENSLAND TRACK & FIELD CHAMPIONSHIPS** 

NQ CHAMPS

Friday 27th - Sunday 29th September Townsville Sports Reserve, Townsville

**OCT** 6

TNS AGM & PRESENTATION - TBC

Saturday 6th September 6pm Townsville Sports Reserve

**OCT** 8-10 **QLD PRIMARY TRACK & FIELD CHAMPIONSHIPS** 

QLD STATE CHAMPS

Tuesday 8th - Wednesday 10th October Main Stadium QSAC, Nathan

OCT 11-14 QLD SECONDARY TRACK & FIELD CHAMPIONSHIPS

QLD STATE CHAMPS

Friday 11th - Monday 14th October Main Stadium QSAC, Nathan

NOV 28-2

SCHOOL SPORT NATIONAL CHAMPIONSHIPS 12Y and UNDER

NATIONAL CHAMPS

Thursday 28th November - Monday 2nd December Sydney Olympic Park Athletic Centre, New South Wales



Our official club uniform consists of a singlet, shirt or girls crop top and pants. These items can be purchased online and at the Registration office at any club meet. Alternatively, plain black shorts can be purchased from any sports or department store.

Online uniform purchases can be made by following link: www.revolutionise.com.au/townsvillenorthstar/shop/

The official club uniform <u>MUST</u> be worn at all times during club meets to be eligible for club points and at all external competitions also.

During competition Meets, Registration number bibs must be attached to the front and back of all competition uniform items at all times whilst competing.

If not wearing club blue pants, bottoms of any type must be PLAIN BLACK in colour.

Girls can wear PLAIN BLACK compression bottoms of any length (no logos or contrast stitching).

Boys must also wear PLAIN BLACK shorts or compression tights.



### Weekly Results/Records

All results and records will be maintained on the TNSAC website and if you find an issue with any results or records, please email us at info@townsvillenorthstar.org.au and we will investigate.



### **Point Score, Trophies & Records**

### **Age Group Trophies**

An athlete must attend a minimum 50% of Friday night competitions to qualify for an end of season trophy.

Please email <u>info@townsvillenorthstar.org.au</u> if injury, illness or other extenuating circumstances prevent an athlete from competing on a Friday night.

Age Champion, Runner Up, Encouragement and Participation trophies are awarded for each boys and girls age group at our end of season presentation. Points are accumulated throughout the season based on performance in each event and attendance:

1<sup>st</sup> - 10 Points, 2<sup>nd</sup> - 9 Points, 3<sup>rd</sup> - 8 points etc decreasing by one point for each subsequent competitor.

Where more than one heat is conducted in an event, placings are determined by the best performances across all heats.

### **Major Trophies**

Major trophies are awarded to the Junior (11 years and under), and Senior (12 years to open) Male and Female.

Other major trophies just to name a few include the Club Male and Club Female sportsmanship, Most Club Points, President's Shield. These awards are voted for by the committee.

#### Records

Club Records are awarded on performances achieved during Friday Night club competitions only.

Field records must be certified by a Committee Member.



## **Parent/Caregiver Participation**

### IMPORTANT: A PARENT/CAREGIVER MUST BE PRESENT AT THE GROUND AT ALL TIMES FOR ALL **ATHLETES 15 YEARS AND BELOW**

If a parent is discovered not to be present, the athlete will not be permitted to compete.

TNSAC is a voluntary organisation, and we cannot operate without the assistance of parents each week. We are not a 'baby-sitting service' - We encourage parents/caregivers not to sit and watch from the grandstand but follow their age group around the field whilst their children compete.

If there are no parents to help at an event, that event will not run.

### **Get involved!**

Helping is easy: tasks include measuring jumps and throws, retrieving shots and discus, raking the sand pit, replacing the bar at high jump, organising athletes at the start line of a race or long jump runway, or handing out lane Tags at the finish line. The more parents that get involved to help out, the quicker the night will run.

### **Parent Participation at Championships**

Carnivals do not happen without parent helpers. Our club is allocated duties at each major carnival or championship. Your child's entry into these carnivals is made with the understanding that a parent volunteers to assist at one event for each day their child competes.

## Canteen

Our canteen operates every Friday night providing hot and cold food and refreshments. Please support the canteen as all profits made go towards the purchase of new equipment for our athletes. We will also call for parent help in the canteen or on the BBQ with a roster system in place for different age group parents to volunteer at least once on those nights.



Training is provided by coaches accredited by Athletics Australia. Training is an additional fee per athlete, per session.

This is the fifth year in which TNSAC will be holding training sessions at the Townsville Sports Reserve (Red Track).

10 years – seniors training will be on Wednesdays 4:45pm – 5:45pm

7 - 9-year old training will be on Wednesdays 4:45pm- 5:45pm

There will be no training at all on school or public holidays.

Cancellation of training due to rain will depend on how bad the rain is, and a decision will be made by 1pm on training days via Facebook.

Days and Times will be confirmed at the start of the season.



## **Coaching Clinics**

TNSAC conducts various skills clinics throughout the year, usually during school holidays (there is a cost involved). For more information follow us on Facebook for when more event details arise.



### **Safety Guidelines**

We take safety seriously—the committee will modify, suspend or cancel competition if conditions present a danger to athletes, officials or spectators.

### **Wet Weather**

Competition will be cancelled if the field is closed by Townsville Sports Reserve or if the committee decides that our track is unsafe. We will post a message at approximately 4.00pm Friday on our website, Facebook page and our wet weather phone number 0428 867 827 if competition is cancelled.

### **Hot Weather**

Our Club adheres to Hot Weather Guidelines:

At 31-35 degrees, middle distance events (800m-3000m) will be cancelled for the night or suspended until the temperature becomes cooler.

At 38 degrees in dry heat, or 36 degrees with high humidity, all events will be cancelled.

### Lightning

Our Club adheres to Lightning guidelines. The committee will suspend or cancel competition if a storm is approaching.

Where the flash to bang (lightning to thunder) count approaches 30 seconds, all individuals should already be under a safe shelter (the canteen area). At least 30 minutes must pass from the last sound of thunder or observation of lightning before the resumption of competition. In most cases, competition will be cancelled for the night.

### **First Aid**

Our First Aid and Safety Officer, and a number of our committee members hold first aid certificates. If first aid is required, Age Managers/Parents should approach the nearest committee member who will request that the first aid officer attend your location.

### **Spikes**

Spikes must only be put on at the start area of your event and must be removed as soon as your event is completed.

10yrs: laned track events, long jump only

11yrs: laned track events, long jump, high jump only

**12yrs and above :** laned and un-laned events, jumps and javelin. Spikes to be 7mm maximum. Only exceptions are 9mm for javelin and high jump.

### **Throwing Events**

All non-competing athletes and spectators are to remain behind the discus cage or shot-put circle whilst an event is in progress.

### **Crossing the Track**

There have been many near misses in past years from athletes and parents wandering onto the track without looking. Cross the track as if you are crossing a road—always look to see if a race is in progress.

### **Smoking**

As per the Townsville Sports Reserve Policy, "Smoking shall not be permitted in any competition or spectator area during any competition." Smoking is also not permitted around the amenities buildings and back car park.





### **Code of Conduct**

Townsville North Star Athletics Club Code of Conduct applies to both athletes and spectators. We take the Code of Conduct very seriously as Athletics is about everyone being able to participate and enjoy themselves in a supportive environment.

Please take the time to read through our Code and assist your child in understanding what is expected of them.

Any breach of the code of conduct will be investigated by the committee and may result in a formal warning or in serious cases, suspension/expulsion from our club.

### **Athletes:**

- 1. Show respect to coaches and officials. Any approach to an official must be in a courteous manner. Never argue with an official.
- 2. Control your temper no "mouthing off," throwing equipment etc.
- 3. Never verbally abuse or sledge other athletes, deliberately distract or provoke another athlete.
- 4. Do not bully or harm another athlete
- 5. Do not use bad language or obscene gestures at any time
- 6. Respect the rights, dignity and worth of all athletes and officials, regardless of their gender, ability, cultural background or religion.

Do not bring the sport of Athletics into disrepute.

### **Adults:**

- 1. Never ridicule or yell at an athlete for making a mistake during a competition.
- 2. Respect the official's decisions. If there is a disagreement, always follow the appropriate procedure(s) in order to question the decision.
- 3. Never use violence, threats or abuse in any form.
- 4. Keep to designated spectator areas and do not encroach on the arena or other competition sites if you are not officiating.
- 5. Demonstrate appropriate social behaviour, by not harassing athletes, coaches, officials or spectators, being intoxicated or using bad language.
- 6. Ensure that any physical contact with a young person is appropriate to the situation and/or necessary for the athlete's skill development.
- 7. Respect the rights, dignity and worth of all athletes and officials, regardless of their gender, ability, cultural background or religion.
- 8. Do not bring the sport of Athletics into disrepute.



## **Event Specifications**

AGE	DI	scus	SHC	T PUT	JA	VELIN	HA	MMER		EAVY EIGHT
GROUP	MALE	FEMALE	MALE	FEMALE	MALE	FEMALE	MALE	FEMALE	MALE	FEMAL
U5	350g	350g	1kg	1kg	×	×	×	×	×	×
5 Yrs	350g	350g	1kg	1kg	×	×	×	×	×	×
6 Yrs	350g	350g	1kg	1kg	×	×	×	×	×	×
7 Yrs	500g	500g	1.5kg	1.5kg	×	×	×	×	×	×
8 Yrs	500g	500g	2kg	2kg	×	×	×	×	×	×
9 Yrs	500g	500g	2kg	2kg	×	×	×	×	×	×
10 Yrs	750g	750g	2kg	2kg	×	×	×	×	×	×
11 Yrs	750g	750g	3kg	2kg	×	×	×	×	×	×
12 Yrs	1kg	1kg	3kg	3kg	600g	400g	3kg	3kg	×	×
13 Yrs	1kg	1kg	3kg	3kg	600g	400g	3kg	3kg	×	×
U16	1kg	1kg	4kg	3kg	700g	500g	4kg	3kg	16lb	12lb
U18	1.5kg	1kg	5kg	3kg	700g	500g	5kg	3kg	20lb	12lb
U20	1.75kg	1kg	6kg	4kg	800g	600g	6kg	4kg	25lb	16lb
Senior	2.0kg	1kg	7.26kg	4kg	800g	600g	7.26kg	4kg	35lb	20lb
30-49	2.0kg	1kg	7.26kg	4kg	800g	600g	7.26kg	4kg	35lb	20lb
50-59	1.5kg	1kg	6kg	3kg	700g	500g	6kg	3kg	25lb	16lb
60-69	1kg	1kg	5kg	3kg	600g	500g	5kg	3kg	20lb	12lb
70-74	1kg	1kg	4kg	3kg	500g	500g	4kg	3kg	16lb	12lb
75-79	1kg	750g	4kg	2kg	500g	400g	4kg	2kg	16lb	8.8lb
80+	1kg	750g	3kg	2kg	400g	400g	3kg	2kg	12lb	8.8lb



## **Event Specifications**

EVENT	MINIMUM AGE		EVENT	MINIMUM AGE	2
SPRINTS			HURDLES		
60m	All Ages		60m	7 Years	45cm
80m	All Ages		60m	9 Years	60cm
100m	All Ages		60m	11 Years	68cm
200m	7 Years		80m	12 Years Women	76.2cm
400m	10 Years		90m	12 Years Men	76.2cm
DISTANCE			90m	14 Years Women	76.2cm
800m	8 Years		100m	14 Years Men	84cm
1500m	10 Years		100m	16 Years Women	76.2cm
3000m	12 Years		100m	U20 Women	84cm
5000m	18 Years		110m	16 Years Men	91.4cm
10000m	18 Years		110m	Under 20 Men	99.1cm
1 Mile	12 Years		110m	Open	106.7cr
<b>ROAD DISTAI</b>	NCE		200m	12 Years	76.2cm
5km	11 Years		400m	16 Years Women	76.2cm
10km	13 Years		400m	U18 Men	84cm
21km	16 Years		400m	U20 Men	91.4cm
Marathon	18 Years		THROWS		
Ultra	18 Years		Shot Put	All Ages	
TRACK WALK	(S		Discus	All Ages	
800m	10 Years		Javelin	12 Years	
1500m	11 Years		Heavy Weight	14 Years	
3000m	14 Years		Hammer	12 Years	
5000m	16 Years		JUMPS		
10000m	16 Years		Long Jump	All Ages	
ROAD WALKS	S		Triple Jump	12 Years	
2km	11 Years		High Jump (SCISSORS MATS)	8 Years	
3km	14 Years		High Jump (FLOP MATS)	11 Years	
5km	16 Years		Pole Vault	12 Years	
STEEPLE CH	ASE				
2000m	14 Year Women	76.2cm			
2000m	14 Year Men	76.2cm			
2000m	U18 Men	84cm			
3000m	U20 Women	76.2cm			
3000m	U20 Men	91.4cm			
			* Text in bold u	pdated in 2019	

## **Event Specifications**

### **Hurdle Specifications - All Ages to Open**

DISTANCE	AGE	SEX	HEIGHT	FLIGHTS	RUN IN	INTERVAL	RUN OUT
60M	6, 7, 8	M/F	45.0cm	6	12	7	13
60M	9, 10	M/F	60.0cm	6	12	7	13
60M	11	M/F	68.6cm	6	12	7	13
80M	12, 13	F	76.2cm	9	12	7	12
90M	12, 13	М	76.2cm	9	13	8	13
90M	U16	F	76.2cm	9	13	8	13
100M	U16	М	84.0cm	10	13	8.5	10.5
100M	U18	F	76.2cm	10	13	8.5	10.5
100M	U20-Open	F	84.0cm	10	13	8.5	10.5
110M	U18	М	91.4cm	10	13.72	9.14	14.02
110M	U20	М	99.1cm	10	13.72	9.14	14.02
110M	OPEN	М	106.7cm	10	13.72	9.14	14.02
200M	12, 13, U16	M/F	76.2cm	10	18.29	18.29	17.10
400M	U18 -Open	F	76.2cm	10	45	35	40
400M	U18	М	84.0cm	10	45	35	40
400M	U20-Open	М	91.4cm	10	45	35	40

### **Hurdle Specifications - Masters**

DISTANCE	AGE	SEX	HEIGHT	FLIGHTS	RUN IN	INTERVAL	RUN OUT
80M	40-49	F	76.2cm	8	12	8	12
80M	50-59	F	76.2cm	8	12	7	19
80M	60+	F	68.6cm	8	12	7	19
80M	70-79	М	76.2cm	8	12	7	19
80M	80+	М	68.6cm	8	12	7	19
100M	30-39	F	84.0cm	10	13	8.5	10.5
100M	50-59	М	91.4cm	10	13	8.5	10.5
100M	60-69	М	84.0cm	10	12	8	16
110M	30-49	М	99.1cm	10	13.72	9.14	14.02
200M	70+	W	68.6cm	5	20	35	40
200M	80+	М	68.6cm	5	20	35	40
300M	50-59	W	76.2cm	7	50	35	40
300M	60-69	W	68.6cm	7	50	35	40
300M	60-69	М	76.2cm	7	50	35	40
300M	70-79	М	68.6cm	7	50	35	40
400M	30-49	F	76.2cm	10	45	35	40
400M	30-49	М	91.4cm	10	45	35	40
400M	50-59	М	84.0cm	10	45	35	40

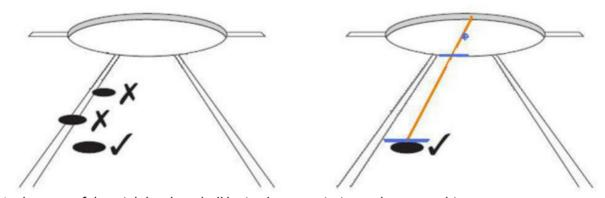


**FOUL X** PASS -When is a foul recorded?

- If the athlete leaves the circle before the shot/discus has landed.
- If the athlete's hand and elbow drops away from the neck during the putting action shot only
- If the shot is put from behind the centre line of the shoulder
- If the shot is thrown like a ball (discus, it doesn't matter)
- If the athlete touches the top of the circle, the top of the stop board or the ground outside the circle during the trial with any part of their body. (They are allowed to touch the inside of the circle.)
- If the shot lands so that the point of impact is on or outside the sector line.
- If the athlete does not **exit from the rear half** of the circle.
- If the athlete takes longer than 60 seconds to commence his trial

### What happens during an Athlete's Trial?

The shot shall be put from the shoulder in a forward only motion with one hand only.



- At the start of the trial the shot shall be in close proximity to the ear or chin
- It shall not be dropped below this position during the action of putting.
- The shot must not be brought from behind the centre line of the shoulders
- An athlete may enter the circle from any direction (advise rear entry for habit)
- Once competition has begun, athletes shall not be permitted to use the circle or ground within the sector for practice trials with or without implements.

#### How is a Trial measured?

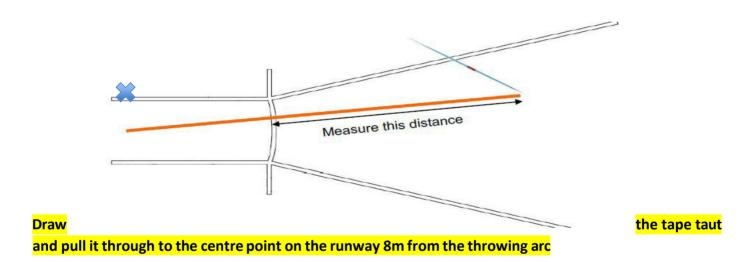
- The imprint mark made by the shot on landing closest to the circle is selected.
- The selected point is marked by the spike and the zero end of the tape is held at the spike.
- The tape is drawn tight through the **centre** of the circle.
- The distance is measured at the point where the tape crosses the **INNER** edge of the circle.
- Each measurement is round down to the nearest centimetre below the distance thrown unless the reading is already a whole centimetre.



#### When is a foul recorded?

FOUL X PASS -

- o It must never be slung, hurled or thrown in a bowling action.
- Non-orthodox styles are not permitted.
- o If an athlete turns completely around, so that their back is toward the throwing arc during the throw, until the javelin has been launched into the air
- o If the tip of the metal head does not strike the ground before any other part of the javelin.
- o If the athlete leaves the runway before the javelin has impacted the ground.
- o If the athlete when leaving the runway leaves forward of the throwing arc or extensions
- If the athlete after starting his throw, touches with any part of his body the lines marking the runway
- o If the javelin lands on or outside the sector lines
- o If the athlete takes longer than 60 seconds to commence his throw



### Measuring and recording a throw

- Also place the spike where the Javelin lands until the official gives the all clear (Fouls are not measured unless there is a protest)
- Measure from the nearest mark made by the metal point to the throwing arc. The zero measurement goes at the end where the spear lands
- Draw the tape taut and pull it through to the centre point on the runway 8m from the throwing arc
- The distance is measured at the point where the tape crosses the inner edge of the throwing arc. (runway side) If the measurement is not a whole centimetre, take the nearest centimetre below the measurement
- Record the distance in the space provided. Fouls = X Pass = -

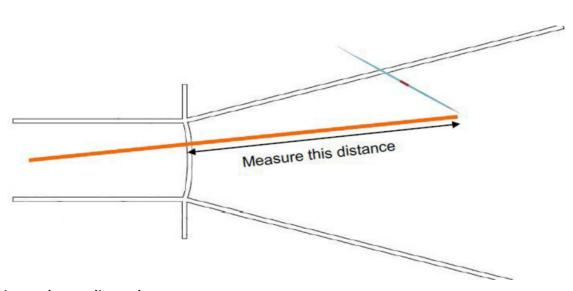


### A competitor fails and a foul is recorded if

#### **FOUL X** PASS -

- If the discus lands on or outside the sector line. (If the discus hits the cage, but lands in the sector line, it is **NOT** a foul)
- o If the athlete touches the top of the circle or the ground outside the circle during the trial with any part of their body. (They are allowed to touch the inside of the circle.)
- o If the athlete does not **exit from the rear half** of the circle. (The Athlete can ENTER the circle from any direction)
- o If the athlete leaves the circle before the discus has landed.
- If the athlete takes longer than 60 seconds to commence his trial

There is no fouls in the throwing technique with Discus. A Discus can be thrown anyway – even underarm.

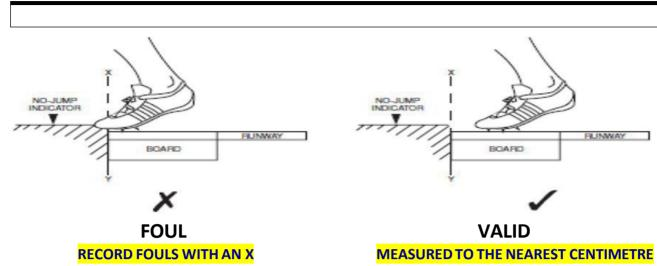


### Measuring and recording a throw

- Place the spike where the discus lands until the official gives the all clear. (Fouls are not measured unless there is a protest)
- If the discus hits the cage, but lands inside the sector line, it is **NOT** a foul. 0
- Measure from the nearest mark/location to the circle made by the discus. The zero measurement goes at the end where the discus lands.
- Draw the tape taut across the stop board and pull it through the centre of the circle. 0
- The distance is measured at the point where the tape crosses the **inner** edge of the circle. If the measurement is not a whole centimetre. round down to the nearest whole centimetre.
- At the end of the competition, record each athlete's best performance and their final place. The person that comes first is the athlete with the longest distance.
- Where there is a tie for any place, count back to the second best performance of the tied athletes and if the tie still remains count back to the third best and so on.



## Long/Triple Jump



### When is a foul recorded?

- o If any part of the foot is beyond the front edge of the white board **(sandpit side)** or if the entire foot is outside either end of the take-off area
- o If after completing the jump an athlete walks back through the sandpit and exits the pit area towards the take-off board.
- o In the course of landing an athlete must not touch the ground outside the sandpit area nearer to the take-off point than the nearest break (imprint) in the landing area.
- o If any sort of somersault is used
- o If an athlete takes longer than 60 seconds to begin a jump

### Where do athletes jump from

- 5, 6, & 7 years: carpet mat no less than
   50cm from the sandpit.
- 8 & 9 years: carpet mat no less than 1m from the pit
- 10 years and above: wooden board in the runway

### Measuring and recording a Jump

- Draw the tape taut and at right angles across the take-off board or its extension on either side. Use a ruler or piece of timber, etc. if the tape is outside the ends of the board.
- 3
- The distance is measured at the point where the tape crosses the edge of the take-off board closest to the sandpit. If the measurement is not a whole centimetre, take the nearest centimetre below the measurement (Round down)
- Record the distance measured in the space provided. Show FOULS as X and a PASS as -



## High Jump - Scissors (7 years and above)

### Setup

- o The supports which the cross bar sits on, must be facing each other, so the crossbar can fall off both ways if bumped. You must be able to fit a finger in between the end of the bar and the post.
- o The **event height** of the crossbar is always measured **from the centre and top of the crossbar** by a measuring stick/device. However, it should also be measured at both ends to ensure the bar is level.

### **Starting Heights**

May vary according to the competition, age and gender. Warm up height of 50cm - 70cm for younger ages depending on the weakest jumper.

### Always increase height changes by 5cm 1 competitor left - 1cm change or athletes choice


### Recording

O: indicates a successful or valid jump

X: indicates a failure

-: indicates a pass or did not attempt at that height

An athlete may approach the bar from any angle. An athlete must take off from one foot only. An athlete MUST attempt to land on their feet



### Three consecutive failures on any one event height will eliminate the athlete

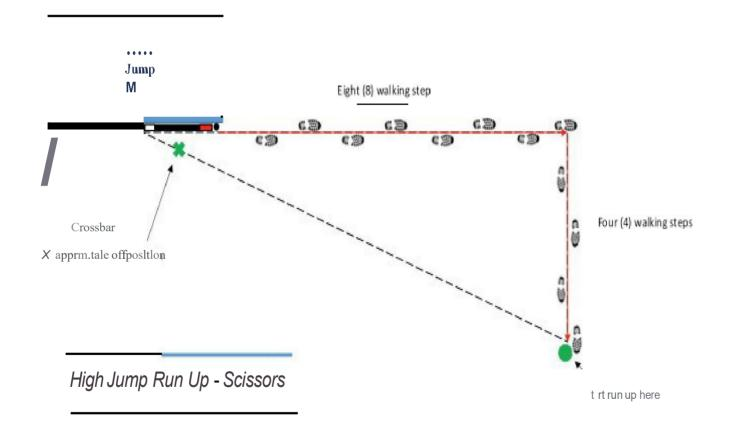
### A failure results

- When after a jump, the bar does not remain on the support because of the action of the athlete whilst jumping
- If an athlete fails to complete an attempt within 30 seconds after their name being called. Also if 1min 30 is exceeded by the last remaining athlete.
- If the bar falls after an athlete has landed and left the mat, it will still be counted as a failure unless by some other factor eq wind has been made fall. Doesn't matter how far away they are after the completion of the jump but as it is when the bar stops wobbling for the completion of the jump.
- An athlete may abort an attempt (baulk) as many times as they like provided that the final attempt is commenced within 60 seconds from when their name was originally called.
- An athlete may pass on the second or third trial at a particular height (even after failing the first or second attempt) and still jump at a subsequent height

### Measuring and recording for High Jump

- o The competitor who clears the greatest height is the winner. If a tie occurs, the competitor with the lower number of jumps at the height at which the tie occurs shall be awarded the higher place. If a tie still remains, the competitor with the lower total of failures throughout the competition up to and including the height last cleared shall be awarded the higher place. If a tie still remains:
- 1) If it concerns first place, the tied competitors shall have one more jump at the lowest height at which any of those involved in the tie failed. If no decision is reached, the bar shall be raised or lowered by 2cm at a time, with athletes having one jump at each height. The process continues, "knock out" style until the tie is resolved
- If it concerns any other place, the competitors shall be awarded the same place in the competition

NAME	1.10	1.15	1.20	1.23	1.26	1.29	1.32	Total  Faiilures	Best	Position
Jones	-	XO	0	XO	-	XXO	XXX	4	11.29	2
Smith	0	0	0	X <b>-</b>	XO	XXO	XXX	4	11.29	2
Brown	0	0	Χ-	0	XXO	XXO	XXX	5	11.29	4
Black	0	-	-	XXO	XXO	XO	XXX	-	11.29	11
White	0	XO	XX-	X					11.15	5





## **High Jump – Flop** (11 Years and above)

### Setup

- The upright supports which the cross bar sits on must be facing each other, so the crossbar can fall off both ways if bumped. You must be able to fit a finger in between the end of the bar and the post.
- The event height of the crossbar is always measured from the centre and top of the crossbar by a measuring stick/device. However, it should also be measured at both ends to ensure the bar is level.

### **Starting Heights**

May vary according to the competition, age and gender. Warm up height of 80-100cm for younger ages depending on the weakest jumper.

Always increase height changes by 5cm 1 competitor left - 1cm change or athletes choice

### Recording

O: indicates a successful or valid jump

X: indicates a failure

-: indicates a pass or did not attempt at that height

An athlete may approach the bar from any angle. An athlete must take off from one foot only.


Three consecutive failures on any one event height will eliminate the athlete

#### A failure results

- When after a jump, the bar does not remain on the support because of the action of the athlete whilst jumping
- o If an athlete fails to complete an attempt within 60 seconds of their name being called. Also if 1min 30 is exceeded by the last remaining athlete.
- o If the bar falls after an athlete has landed and left the mat, it will still be counted as a failure unless by some other factor eg wind has made it fall. Doesn't matter how far away they are after the completion of the jump but as it is when the bar stops wobbling for the completion of the jump.
- An athlete may abort an attempt (baulk) as many times as they like provided that the final attempt is commenced within 60 seconds from when their name was originally called.
- An athlete may pass on the second or third trial at a particular height (even after failing the first or second attempt) and still jump at a subsequent height

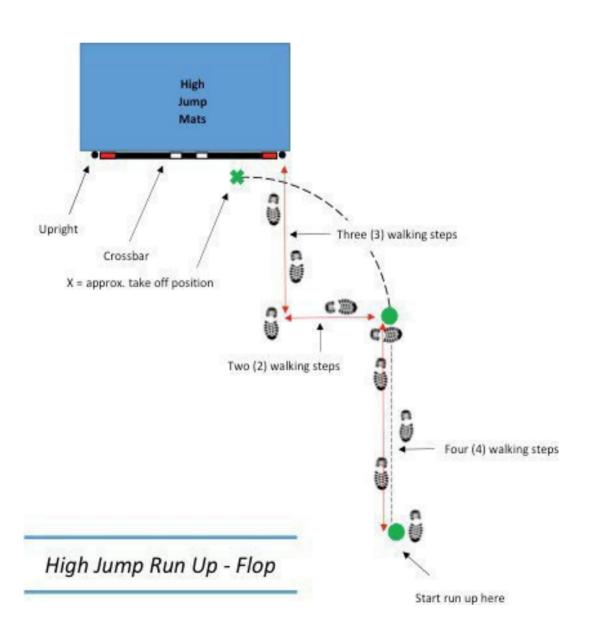
### Measuring and recording for High Jump

The competitor who clears the greatest height is the winner. If a tie occurs, the competitor with the lower number of jumps at the height at which the tie occurs shall be awarded the higher place. If a tie still remains, the competitor with the lower total of failures throughout the



- competition up to and including the height last cleared shall be awarded the higher place. If a tie still remains:
- 3) If it concerns first place, the tied competitors shall have one more jump at the lowest height at which any of those involved in the tie failed. If no decision is reached, the bar shall be raised or lowered by 2cm at a time, with athletes having one jump at each height. The process continues, "knock out" style until the tie is resolved
- 4) If it concerns any other place, the competitors shall be awarded the same place in the competition

NAME	1.10	1.15	1.20	1.23	1.26	1.29	1.32	Total Failures	Best	Position
Jones	-	XO	0	XO	-	XXO	XXX	4	1.29	2
Smith	0	0	0	X-	ХО	XXO	XXX	4	1.29	2
Brown	0	0	X-	0	XXO	XXO	XXX	5	1.29	4
Black	0	-	-	XXO	XXO	ХО	XXX	-	1.29	1
White	0	ХО	XX-	Х					1.15	5





## 2024 Track Events Program

	U20/SENIOR	pecific	09		300	800	U20/SENIOR	pecific		100	200	1500	U20/SENIOR	400m H		09			400	1000
	15	100m Hurdles-age specific	60		300	800	15	200m Hurdles-age specific		100	200	1500	15	First event		09			400	1000
	14	100m Hur	90		300	800	14	200m Hu		100	200	1500	14			09			400	1000
	13	First event	90		300	800	13	First event		100	200	1500	13			09			400	1000
	12	_	90		300	800	12			100	200	1500	12			09			400	1000
TRACK	11		90		300	800	11			100	200	1500	11		60Hurdle				400	1000
	10		60		300	800	10			100	200	1500	10		60Hurdle				400	1000
	6		90			800	6			100	200		6		60Hurdle			120		
	8		90			800	8			100	200		8		60Hurdle			120		
	7		90	100			1		70		200		1		60Hurdle			120		
	5&6		09	100			5&6		70	100			5&6		Second event	09	100			
	Age			WEEK	1, 7, 13		Age			WEEK	2, 8, 14		Age		01		WEEK	3, 9, 15		



## 2024 Track Events Program

Age		71111	WEEK	4, 10, 10	
5&6		09	100		
7		09	100		
8		9			800
6		09			008
10			100	200	008
11			100	200	008
12			100	200	008
13	First event		100	200	008
14	100M Hu		100	200	800
15	100M Hurdles-age specific		100	200	008
U20/SENIOR	pecific		100	200	008

	120	120 120	┞
300 300	11	300	300



## 2024 Field Events Program

					THE	THROWS				
Age	5&6	7	8	6	10	11	12	13	14/15 Combined U20/SENIOR	U20/SENIOR
WEEK 1, 7, 13	Shot Put	Discus	Discus	Turbo Jax	Discus	Shot Put	Discus	Shot Put	Javelin	Shot Put
WEEK 2, 8, 14	Discus	Shot Put	Turbo Jav	Discus	Shot Put	Shot Put Turbo Jay	Javelin	Discus	Shot Put	Discus
WEEK 3, 9, 15	Shot Put	Discus	Shot Put	Shot Put	Shot Put Turbo Jay	Discus	Shot Put	Javelin	Discus	Javelin
WEEK 4, 10, 16	Discus	Shot Put	Discus	Turbo Jav	Discus	Shot Put	Discus	Shot Put	Javelin	Shot Put
WEEK 5, 11, 17	Shot Put	Discus	Turbo Jav	Discus	Shot Put	Turbo Jay	Javelin	Discus	Shot Put	Discus
WEEK 6, 2, 18	Discus	Shot Put	Shot Put	Shot Put	Shot Put Turbo Jay	Discus	Shot Put	Javelin	Discus	Javelin

						JUMPS				
Age	5&6	7	8	6	10	11	12	13	14/15 Combined	U20/SENIOR
WEEK 1, 7, 13	Long	Pong	BuoT	High	High	Pong	Triple	High	чВіН	Long
WEEK 2, 8, 14	Long	High	чЯН	Long	Long	чВіН	High	Long	BuoT	Triple
WEEK 3, 9, 15	Long	Long	Pong	High	High	Pong	Long	Triple	Triple	High
WEEK 4, 10, 16	Long	High	чвін	Long	Long	чВіН	Triple	High	BuoT	Long
WEEK 5, 11, 17	Long	Long	Pong	High	High	Pong	High	Long	чВіН	Triple
WEEK 6, 12, 18	Long	High	High	Long	Long	High	Long	Triple	Triple	High



## Athlete Results -

TRACK EVENT	PERS	SONAL	BEST	
60m				
70m				
80m				
100m				
120m				
200m				
300m				
400m				
800m				
1000m				
1500m				
1 mile				
2000m				
3000m				
60m Hurdles				
80m Hurdles				
90m Hurdles				
100m Hurdles				
110m Hurdles				
200m Hurdles				
400m Hurdles				

TRACK EVENT	PERS	SONAL	BEST	
60m				
70m				
80m				
100m				
120m				
200m				
300m				
400m				
800m				
1000m				
1500m				
1 mile				
2000m				
3000m				
60m Hurdles				
80m Hurdles				
90m Hurdles				
100m Hurdles				
110m Hurdles				
200m Hurdles				
400m Hurdles				



FIELD EVENT	PEI	RSONAL E	BEST	
SHOT PUT				
DISCUS				
TURBOJAV				
JAVELIN				
HAMMER				
HEAVEY WEIGHT				
LONG JUMP				
TRIPLE JUMP				
HIGH JUMP				

FIELD EVENT	PER	SONAL	BEST	
SHOT PUT				
DISCUS				
TURBOJAV				
JAVELIN				
HAMMER				
HEAVEY WEIGHT				
LONG JUMP				
TRIPLE JUMP				
HIGH JUMP				



## Events by Age Group – TNS Club days

Event	5	6	7	8	9	10	11	12	13	U16	U18- Open
60m	Х	Х	Х	Х	Х	Х	Х	Х	Х	Х	Х
70m	Х	Х	Х	Х	Х	Х	Х	Х	Х	Х	Х
80m	Х	Х	Х	Х							
100m	Х	Х	Х	Х	Х	Х	Х	Х	Х	Х	Х
120m			Х	Х	Х	Х	Х	Χ	Х	Х	Х
200m			Х	Х	Х	Х	Х	Χ	Х	Х	Х
300m						Х	Х	Х	Х	Х	Х
400m						Х	Х	Х	Х	Х	Х
800m				Х	Х	Х	Х	Х	Х	Х	Х
1000m			-			Х	Х	Х	Х	Х	Х
1500m						Х	Х	Х	Х	Х	Х
1 MILE						Х	Х	Х	Х	Х	Х
3000m						Х	Х	Х	Χ	Х	Х
WALK						1500m	1500m	1500 m	1500 m	3000 m	5000m
Hurdle s			60m	60m	60m	60m	60m	F 80m M 90m	F 80m M 90m	F90m M 100m	F 100m M 110m
200m Hurdle s								Х	Х	Х	
400m Hurdle s											Х
Long Jump	Х	х	Х	Х	Х	Х	Х	Х	Х	Х	Х
High Jump			Scissor	Scissor	Scissor	Scissor	Х	Х	Х	Х	х
Triple Jump								Х	Х	Х	Х
Shot Put	Х	Х	Х	х	Х	х	Х	Х	Х	Х	х
Discus	Х	Х	Х	Х	Х	Х	Х	Х	Х	Х	Х
Javelin								Х	Х	Х	Х

### Our committee and existing members look forward to welcoming you to our 2024 season!

### **Further Resources**

Athletics North Queensland (ANQ) http://athleticsnorthqld.org.au



Queensland Athletics (QA) http://www.qldathletics.org.au



Athletics Australia (AA) http://athletics.com.au



### **CLUB VENUE**

Townsville Sports Reserve 14 Warburton Street, North Ward **TOWNSVILLE QLD 4810** 

### **CLUBHOUSE**

2A Rowland Street, North Ward TOWNSVILLE QLD 4810

### **CONTACT US**

Ph: 0428 867 827 Email: info@townsvillenorthstar.org.au Web: www.townsvillenorthstar.org.au

### CORRESPONDENCE

Townsville North Star Athletics Club Inc. PO Box 3194

HERMIT PARK QLD